

SS-5 250 V Subminiature, radial leaded, time-delay fuses









Product features

- Radial leaded, time delay with low breaking capacity
- Designed to IEC60127-3 Sheet 4
- Plastic cap and base, flammability UL 94V0
- Protects against harmful overcurrents in primary and secondary applications
- Small rectangular-leaded design utilizes less board space
- High frequency vibration: MIL-STD-202F, Method 201A

Applications

Primary and secondary circuit protection:

- Power supplies
- · Notebooks and laptops
- · Appliances and white goods
- · Lighting ballasts
- · Power adapters
- · Set top boxes
- · LED/LCD televisions and displays
- · Air conditioners
- · Battery chargers

Agency information

- UL Recognition: File E19180, Guide JDYX2/ JDYX8 (200 mA - 6.3 A)
- VDE: 40015513 (200 mA 6.3 A)
- CCC: 2019010207246964 (200 mA 6.3 A)
- PSE

JET 1641-31007-1008 (1 A - 5 A) JET 1641-31007-1009 (6.3 A)

KC:

SU05011-8001 (400 mA - 800 mA) SU05011-8002 (1 A - 2.5 A) SU05011-8003 (3.15 A - 6.3 A)

 Semko: 1516697 (630 mA, 1 A – 4 A) 1124941 (500 mA, 800 mA, 5 A, 6.3 A)

Ordering

• Use ordering number (see page 6 for details)

Packaging suffixes

- -AP (1 000 parts Ammo pack, Pitch = 12.7)
- -BK (200 parts in a polybag, Lead L = 4.3 ± 0.3)
- -BK2 (200 parts in a polybag, Lead L = 21 ± 3.0)



Electrical characteristics

I <u>.</u>	1.5l	2.1I _n	2.75l _n	2.75l	4l	4I _n	10I _n	10ln
	minimum	maximum	minimum	maximum	minimum	maximum	minimum	maximum
	minute	minute	ms	s	ms	s	ms	ms
200 mA – 6.3 A	60	2	400	10	150	3	20	150

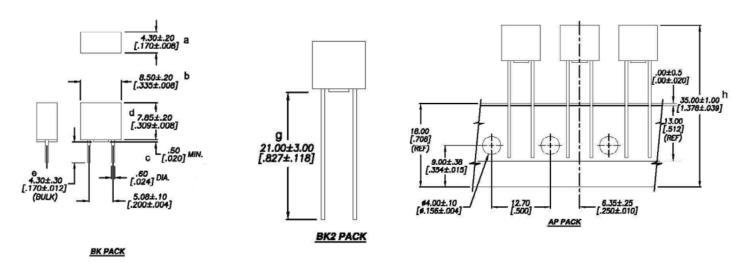
Product specifications

Part number	Current rating (A)	Voltage rating (Vac)	Interrupting rating at rated voltage ¹ (50 Hz) (Aac)	t Typical DC cold resistance²(mΩ)	Typical melting³ l²t (A²s)	Typical voltage drop ⁴ (mV)	cURus	KC	VDE	ccc	SEMKO	PSE+ JET ¹
SS-5-200mA	0.2	250	35	960	0.35	212	Χ		Χ	Χ		
SS-5-400mA	0.4	250	35	330	1.67	147	Χ	Χ	Х	Х		
SS-5-500mA	0.5	250	35	258	1.79	152	Χ	Χ	Х	Х	Х	
SS-5-630mA	0.63	250	35	140	1.51	101	Χ	Х	Х	Х	Х	
SS-5-800mA	0.8	250	35	118	4.21	111	Χ	Χ	Χ	Х	Х	
SS-5-1A	1.0	250	35	80.8	7.40	94.5	Χ	Χ	Х	Х	Х	Χ
SS-5-1.25A	1.25	250	35	62.4	12.8	93.5	Χ	Χ	Х	Х	Х	Χ
SS-5-1.6A	1.6	250	35	41	23	71.5	Χ	Х	Х	Х	Х	Χ
SS-5-2A	2.0	250	35	31.2	29.8	75	Χ	Χ	Χ	Х	Х	Χ
SS-5-2.5A	2.5	250	35	24.3	40.3	74.5	Χ	Χ	Χ	Χ	Х	Χ
SS-5-3.15A	3.15	250	35	16.8	67	62.5	Χ	Χ	Χ	Х	Х	Χ
SS-5-4A	4.0	250	40	12.8	87	65.4	Χ	Χ	Х	Х	Х	Χ
SS-5-5A	5.0	250	50	7.35	120	43	Χ	Χ	Χ	Х	Х	Χ
SS-5-6.3A	6.3	250	63	7.4	176	59	Χ	Χ	Χ	Χ	Х	Χ

^{1. 200} mA to 3.15 A measured at 35 A, 95% - 100% of PF on AC. 4 A - 6.3 A measured at 10 times of rating current 95% - 100% of PF on AC.

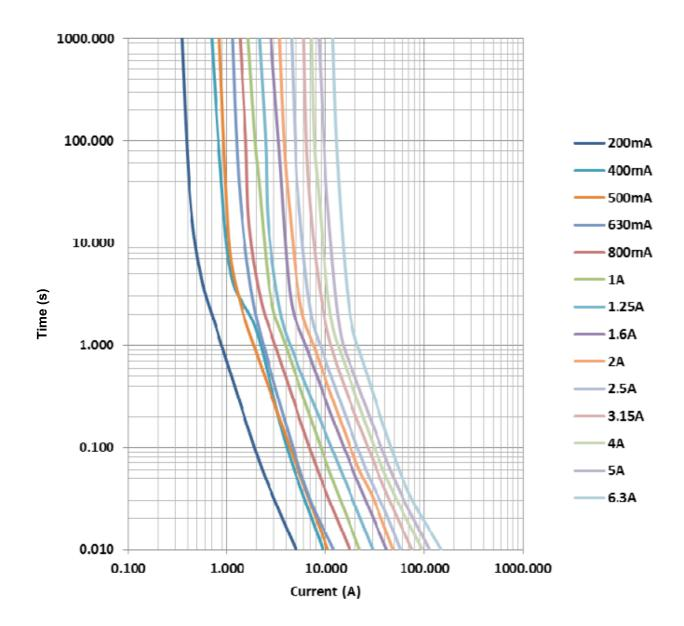
- 2. Typical cold resistance measured at < 10% of rated current
- 3. I²t value is measured at 10I_a DC

Dimensions and packaging - mm [in]

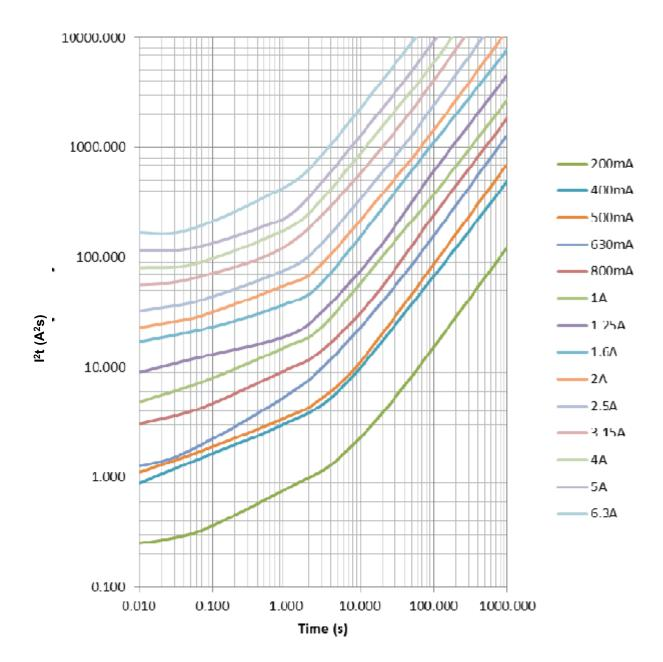


^{4.} Typical voltage drop measured at +20 °C ambient temperature and rated current

Time vs. current curve

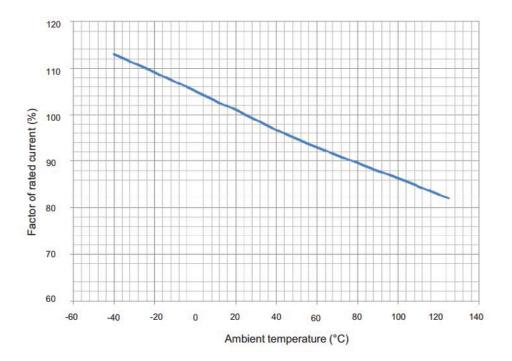


l²t vs. time curve



Temperature derating curve

Normal Operating Temperature: +25 °C ±2 °C



General specifications

Operating temperature: -40 °C to +12	$5~^\circ\mathrm{C}$ with proper correction factor	applied
--------------------------------------	--	---------

Storage temperature: -10 °C to 40 °C

Solderability: EIA-186-9E Method 9

High frequency vibration test: Withstands 10-55 Hz per MIL-STD-202F, Method 201A

Endurance test: IEC60127-3/4

Ordering codes

The ordering code is the part number replacing the "with a "-" plus adding the packaging suffix.

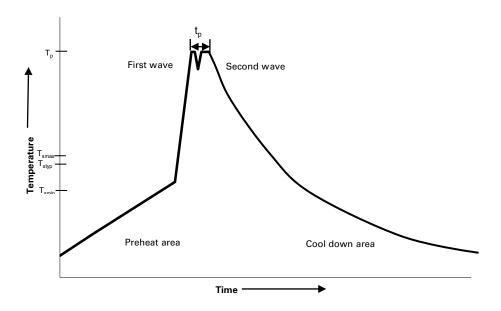
Packaging suffixes

- -AP (1 000 parts Ammo pack, Pitch = 12.7)
- -BK (200 parts in a polybag, Lead L = 4.3 ± 0.3)
- -BK2 (200 parts in a polybag, Lead L = 21 \pm 3.0)

0	lavina	codes
Urc	ierina	codes

	Crushing south						
Part number	-AP option	-BK option	-BK2 option				
SS-5-200mA	SS-5-200mA-AP	SS-5-200mA-BK	SS-5-200mA-BK2				
SS-5-400mA	SS-5-400mA-AP	SS-5-400mA-BK	SS-5-400mA-BK2				
SS-5-500mA	SS-5-500mA-AP	SS-5-500mA-BK	SS-5-500mA-BK2				
SS-5-630mA	SS-5-630mA-AP	SS-5-630mA-BK	SS-5-630mA-BK2				
SS-5-800mA	SS-5-800mA-AP	SS-5-800mA-BK	SS-5-800mA-BK2				
SS-5-1A	SS-5-1A-AP	SS-5-1A-BK	SS-5-1A-BK2				
SS-5-1.25A	SS-5-1-25A-AP	SS-5-1-25A-BK	SS-5-1-25A-BK2				
SS-5-1.6A	SS-5-1-6A-AP	SS-5-1-6A-BK	SS-5-1-6A-BK2				
SS-5-2A	SS-5-2A-AP	SS-5-2A-BK	SS-5-2A-BK2				
SS-5-2.5A	SS-5-2-5A-AP	SS-5-2-5A-BK	SS-5-2-5A-BK2				
SS-5-3.15A	SS-5-3-15A-AP	SS-5-3-15A-BK	SS-5-3-15A-BK2				
SS-5-4A	SS-5-4A-AP	SS-5-4A-BK	SS-5-4A-BK2				
SS-5-5A	SS-5-5A-AP	SS-5-5A-BK	SS-5-5A-BK2				
SS-5-6.3A	SS-5-6-3A-AP	SS-5-6-3A-BK	SS-5-6-3A-BK2				

Wave solder profile



Reference EN 61760-1:2006

Profile feature		Standard SnPb solder	Lead (Pb) free solder
Preheat	• Temperature min. (T _{smin})	100 °C	100 °C
	• Temperature typ. (T _{styp})	120 °C	120 °C
	• Temperature max. (T _{smax})	130 °C	130 °C
	• Time (T _{smin} to T _{smax}) (t _s)	70 seconds	70 seconds
Δ preheat to max Temperature		150 °C max.	150 °C max.
Peak temperature (Tp)*		235 °C − 260 °C	250 °C − 260 °C
Time at peak temperature (t _p)		10 seconds max 5 seconds max each wave	10 seconds max 5 seconds max each wave
Ramp-down rate		~ 2 K/s min ~3.5 K/s typ ~5 K/s max	~ 2 K/s min ~3.5 K/s typ ~5 K/s max
Time 25 °C to 25 °C		4 minutes	4 minutes

Manual solder

+350 °C (4-5 seconds by soldering iron), generally manual/hand soldering is not recommended

Life Support Policy: Eaton does not authorize the use of any of its products for use in life support devices or systems without the express written approval of an officer of the Company. Life support systems are devices which support or sustain life, and whose failure to perform, when properly used in accordance with instructions for use provided in the labeling, can be reasonably expected to result in significant injury to the user.

Eaton reserves the right, without notice, to change design or construction of any products and to discontinue or limit distribution of any products. Eaton also reserves the right to change or update, without notice, any technical information contained in this bulletin.

Eaton Electronics Division 1000 Eaton Boulevard Cleveland, OH 44122

Cleveland, OH 44122 United States Eaton.com/electronics

© 2019 Eaton All Rights Reserved Printed in USA Publication No. 2621 PCN19017M December 2019

Eaton is a registered trademark.

All other trademarks are property of their respective owners.

Follow us on social media to get the latest product and support information.











Mouser Electronics

Authorized Distributor

Click to View Pricing, Inventory, Delivery & Lifecycle Information:

Eaton:

<u>SS-5-5A-BK</u> <u>SS-5-5A-AP</u> <u>SS-5-3.15A-BK</u> <u>SS-5-3.15A-AP</u> <u>SS-5-630MA-AP</u> <u>SS-5-800MA-AP</u> <u>SS-5-500MA-AP</u> <u>SS-5-800MA-AP</u> <u>SS-5-500MA-AP</u> <u>SS-5-800MA-AP</u> <u>SS-5-4A-AP</u> <u>SS-5-4A-AP</u> <u>SS-5-1A-AP</u> <u>SS-5-1A-BK</u> <u>SS-5-1.25A-BK</u> <u>SS-5-1.25A-AP</u> <u>SS-5-1.6A-AP</u> <u>SS-5-1.6A-BK</u> <u>SS-5-2.5A-BK</u> <u>SS-5-2.5A-AP</u> <u>SS-5-6-3A-AP</u> <u>SS-5-6-</u>