
BUSSMANN SERIES

SR-5F Subminiature fast acting fuses









Product features

- Fast-acting, low breaking capacity subminiature fuse
- Plastic cap and base, flammability UL 94V0
- Lead wire with tin-plated copper, diameter 0.6 mm
- Protects against harmful overcurrents in primary and secondary applications
- Small radial-leaded design minmizes board space and eliminates need for additional mounting components (BK/PCS holder optional if field replacement is desirable)
- Designed to UL 248-14

3YWUk [Xad_ Sf[a`

• UL Listed: File E19180 JDXY1, JDYX7

• PSE: File JET5766-31007-1001, File JET5766-31007-1002

Environmental data

• Solderability: EIA-186-9E Method 9

• High frequency vibration: MIL-STD-202F, Method 201A

• Operating temperature: -40 °C to +125 °C

• Soldering heat resistance: 260 °C, 10 sec. max.(IEC 60068-2-20)

Ordering information

• Specify product and packaging code (i.e., SR-5F-1A-AP)

Electrical Characteristics								
Rated Current	1 xl _n min	1.5 xl _n max	2 xl _n max					
800mA-10A	4hr	10 min	2 min					

Specifications									
	Voltage	Interrupting Rating				Maximum Power			
Catalog	Rating	(amps) @ Rated	Typical DC Cold	Typical Melting I ² t [†]	Maximum Voltage	Dissipation @	Agency Approvals		
Number	(Vac)	Voltage (50Hz)**	Resistance (Ω)***	(A ² S) [†]	Drop@1h (mV)*	1ln(mW)***	cULus	PSE	
SR-5F-800mA	250	50	0.245	1.5	400	320	Χ		
SR-5F-1A	250	50	0.171	2.6	400	400	Χ	Χ	
SR-5F-1.25A	250	50	0.116	4.4	330	413	Χ	Χ	
SR-5F-1.6A	250	50	0.076	6.9	330	528	Χ	Χ	
SR-5F-2A	250	50	0.058	9	330	660	Χ	Χ	
SR-5F-2.5A	250	50	0.049	15	330	825	Χ	Χ	
SR-5F-3.15A	250	50	0.037	23.2	330	1040	Χ	Χ	
SR-5F-4A	250	50	0.026	35.4	330	1320	Χ	Χ	
*SR-5F-5A	250	50	0.018	55	250	1250	Χ	Χ	
*SR-5F-6.3A	125	50	0.015	75	250	1575	Χ	Χ	
*SR-5F-7A	125	50	0.011	107	250	1750	Χ	Χ	
*SR-5F-8A	125	50	0.010	120	200	1600	Χ	Х	
*SR-5F-10A	125	50	0.007	145	200	2000	Χ	Х	

^{*}Conducting path min. 0.2 mm².



^{**}Interrupting ratings measured at 50A, 95%-100% of PF on AC.

^{***}Typical DC Cold Resistance measured at <10% of rated current.

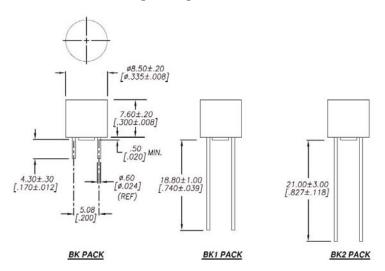
[†]Typical Melting I²t measured at 10I_n.

[‡] Maximum Voltage Drop measured at 20°C ambient temperature at rated current.

^{†††}Maximum Power Dissipation measured at 20°C ambient temperature at rated current.

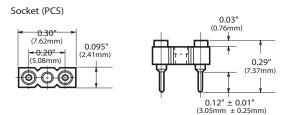
Time-Current Curve

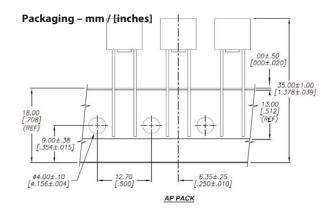
Dimensions - mm / [inches]



Mounting Socket (RoHS compliant)

• Available as option. Specify catalog number BK/PCS (In bulk 100 per bag)





11.25A 11.6A 22.5A 3.15A 44A 55A 57A 7.8 10A 10000 1000 100 Time in Seconds 10 1 0.1 0.01 0.001 10 100 0.01 0.1 1000 Current in Amps

Packaging Code		
Packaging Suffix	Description	
-BK	200 fuses in polybag, Lead L = 4.3 ± 0.3	
-BK1	200 fuses in polybag, Lead L = 18.8 ± 1.0	
-BK2	200 fuses in polybag, Lead L = 21 ± 3.0	
-AP	1000 fuses Ammo Pack, Pitch = 12.7	

Life Support Policy: Eaton does not authorize the use of any of its products for use in life support devices or systems without the express written approval of an officer of the Company. Life support systems are devices which support or sustain life, and whose failure to perform, when properly used in accordance with instructions for use provided in the labeling, can be reasonably expected to result in significant injury to the user.

Eaton reserves the right, without notice, to change design or construction of any products and to discontinue or limit distribution of any products. Eaton also reserves the right to change or update, without notice, any technical information contained in this bulletin.

Eaton

Electronics Division

1000 Eaton Boulevard Cleveland, OH 44122 United States www.eaton.com/electronics

© 2017 Eaton All Rights Reserved Printed in USA Publication No. 4073 BU-SB07219 June 2017



Mouser Electronics

Authorized Distributor

Click to View Pricing, Inventory, Delivery & Lifecycle Information:

Eaton:

<u>SR-5F-1.6A-AP</u> <u>SR-5F-1.6A-BK</u> <u>SR-5F-800MA-AP</u> <u>SR-5F-800MA-BK</u> <u>SR-5F-1A-AP</u> <u>SR-5F-1A-BK</u> <u>SR-5F-1A-BK</u> <u>SR-5F-4A-AP</u> <u>SR-5F-6.3A-BK</u> <u>SR-5F-10A-BK</u> <u>SR-5F-10A-BK</u> <u>SR-5F-10A-BK</u> <u>SR-5F-6.3A-AP</u> <u>SR-5F-6.3A-AP</u> <u>SR-5F-6.3A-AP</u> <u>SR-5F-3.15A-AP</u> <u>SR-5F-3.15A-BK</u> <u>SR-5F-1.25A-BK</u> <u>SR-5F-1.25A-BK</u> <u>SR-5F-2.5A-BK</u> <u>SR-5F-2.5A-BK</u> <u>SR-5F-2.5A-BK</u> <u>SR-5F-2.5A-AP</u>