GE Grid Solutions

Model GFA (Relay)

Ground Fault Current Detection Systems 10 to 75 Amp Trip Currents

Operating Range

Trip currents of 10,15, 20 & 75 Amperes. Time delay from 0.01 to 20 seconds.

Input Power

Self powered.

Frequency

50/60 Hz.

Ambient Temperature Range


Range from -30 °C to +60° C. SPDT contacts Form C, rated 10 Amps. at 250 Volts ac, 1/4 H.P., 125 Vac.

Contacts shown with the relay in the tripped position.

Dielectric strength: GFA protectors withstand 1,500 Volts 60 Hz for 60 seconds between all electrically isolated terminals.

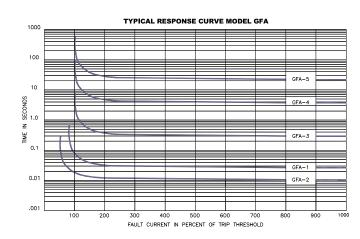
Insulation Resistance: Insulation resistance of GFA Protectors exceed 100 megohms when tested at 500 Vdc.

Only for use with GFA sensors.



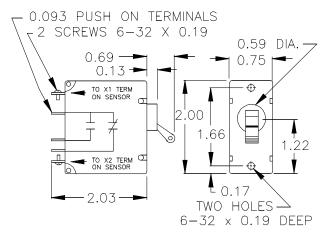






GFA (Relay)

Relay Model Number	Handle Color	Delay Type
GFA-1	WHITE	INSTANTANEOUS
GFA-2	RED	INSTANTANEOUS
GFA-3	YELLOW	SHORT DELAY
GFA-4	BLUE	MEDIUM DELAY
GFA-5	GREEN	LONG DELAY





Model GFA (Sensor)

Ground Fault Current Detection Systems 10 to 75 Amp Trip Currents

Operating Range

Trip currents of 10,15,20 & 75 Amperes. Trip current tolerance is \pm 20 percent.


Frequency

50/60 Hz.

Insulation Level

600 Volt, 10 kV BIL full wave. Terminals are brass studs No. 8-32.

Only for use with GFA relay



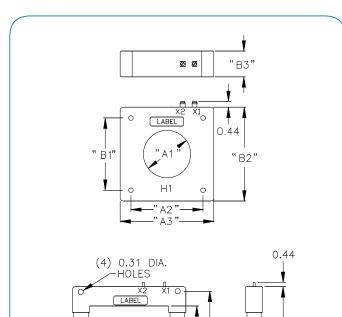
Toroidal Sensors

Rectangular Sensors



- The Combination of any of the sensors below and the GFA relay offers low cost ground fault protection in a self-powered, reliable system. When ordering specify sensor model number and relay part number.
- Mounting bracket kits are available for all toroidal sensors except the Model GFA 156 which has molded mounting feet.

Dimensions



B1"

B2"

1.63-

Α1

H1

" A2 "

"A3"

"B3"



Model Number	"A1"	"A2"	"A3"	"B1"	"B2"	"B3"
GFA 200	2.00	3.75	4.63	N/A	5.10	3.00
GFA 400	4.00	5.62	7.00	5.62	7.00	2.17
GFA 156	1.56	N/A	4.08	N/A	4.56	2.10
GFA 213	2.13	3.50	4.50	N/A	4.88	2.19
GFA 425	4.25	5.44	6.73	5.43	6.73	1.28
	Number GFA 200 GFA 400 GFA 156 GFA 213	Number A1 GFA 200 2.00 GFA 400 4.00 GFA 156 1.56 GFA 213 2.13	Number A1 A2 GFA 200 2.00 3.75 GFA 400 4.00 5.62 GFA 156 1.56 N/A GFA 213 2.13 3.50	Number A1 A2 A3 GFA 200 2.00 3.75 4.63 GFA 400 4.00 5.62 7.00 GFA 156 1.56 N/A 4.08 GFA 213 2.13 3.50 4.50	Number "A1" "A2" "A3" "B1" GFA 200 2.00 3.75 4.63 N/A GFA 400 4.00 5.62 7.00 5.62 GFA 156 1.56 N/A 4.08 N/A GFA 213 2.13 3.50 4.50 N/A	Number "A1" "A2" "A3" "B1" "B2" GFA 200 2.00 3.75 4.63 N/A 5.10 GFA 400 4.00 5.62 7.00 5.62 7.00 GFA 156 1.56 N/A 4.08 N/A 4.56 GFA 213 2.13 3.50 4.50 N/A 4.88

GFA (Sensor)

Trip Current	Model Number	"A1"	"A2"	"A3"	"B1"	"B2"	"B3"
75 Amp	GFA 041X 071	4.1	6.4	7.3	7.1	10.0	10.9
75 Amp	GFA 051X 071	5.1	7.2	8.3	7.1	10.0	10.9
75 Amp	GFA 058X 071	5.8	7.0	9.0	7.1	10.0	10.9
75 Amp	GFA 080 X 071	8.0	9.5	11.1	7.1	10.0	10.9

GFA (Sensor)

Model	Bracket Kit
GFA 200	0221B00541
GFA 400	0221B00185
GFA 213	0221B00777
GFA 425	0221B00187

GEGridSolutions.com

Grid-AIS-L4-ITI_Model_GFA-1132-2017_08-EN. © Copyright 2017. General Electric Company and Instrument Transformers LLC reserve the right to change specifications of described products at any time without notice and without obligation to notify any person of such changes.

Worldwide Contact Center

Web: www.GEGridSolutions.com/contact Phone: +44 (0) 1785 250 070 USA and Canada: +1 (0) 800 547 8629 Europe, Middle East and Africa: +34 (0) 94 485 88 00

