# **AGLD SERIES**

## **Ground Fault Relay with Digital Display**

AGLD Series Ground Fault Sensors keep machinery and their operators safe from accidental shocks. The large, one piece solid-core design allows for installation over wires feeding heavy loads. The output relay will change state at any point between 5 and 100 mA, or 80 and 950 mA. A delay can be set to allow down stream protection to activate before this sensor, keeping the main circuit protection hot and the equipment energized while the smaller faults are cleared. The large LED display shows the precise trip point and the extra delay clearly, in any light condition. The display flashes when there is current sensed over the trip point.



#### **Ground Fault Relay Applications**

## **Monitor Large Machines**

 Detect fault currents before damage can occur. Connect the output to a shunt trip breaker operating solenoid or to the circuit powering a connector coil.

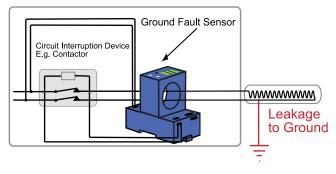
#### **Water Delivery and Treatment**

· Detect moisture ingress in submersible pumps.

### **Heating Processes**

• If an element shorts to ground, the sensor will activate to de-energize the circuit, keeping safety at the forefront.

#### Insulation Breakdown



#### **Ground Fault Relay Features**

## **Electromechanical Relay Output**

- Provides both normally open and normally closed contacts.
- · Compatible with most automation and control systems.

#### **Externally Powered**

• A choice of fail safe or standard operation.

## Simple Field Setpoint Adjustment

- Single turn potentiometer with setpoint shown on display.
- · Adjustable delay shown when knob is turned.

## **Large Solid-core Case**

 Large sensing window provides ample space for multiple conductors.

## **DIN Rail Mount\***

· Simple snap onto DIN rail.

#### **UL/cUL Approved, CE Pending**

Accepted worldwide.

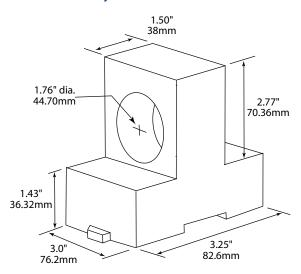
\*For information on the DIN rail accessories kit, see page 145.







## **Ground Fault Relay Dimensions**

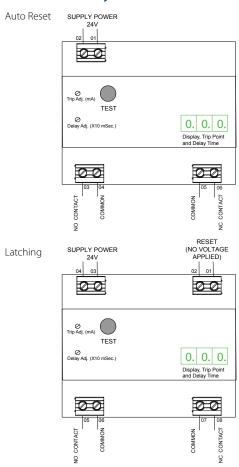


## **Ground Fault Relay Specifications**



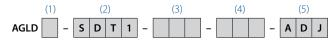
• 24 VAC/DC (20-30 V)
<4 VA
AGLD1: 5-100 mA AGLD2: 80-950 mA
Electromechanical SPDT relay
1 A @ 120 VAC, 2 A @ 30 VDC max.
Displays trip point in mA Displays delay period when adjusted (ms X10) Off: Power off
120 ms
Normally energized or normally de-energized
10 sec. (adjustable after startup)
Tested to 5 KV
50–60 Hz (monitored circuit)
UL94 V-0 Flammability Rated
-4 to 122°F (-20 to 50°C) 0–95% RH, non-condensing
UL/cUL, CE pending

## **Ground Fault Relay Connections**



## **Ground Fault Relay Ordering Information**

Sample Model Number: AGLD1-SDT1-24U-ENE-ADJ AC ground fault sensor, 5–100 mA range, SPDT relay output, 24 VAC/DC powered, large case, DIN rail mounting.



#### (1) Model

1	5–100 mA
2	80–950 mA

#### (2) Output Type

SDT1 Single pole, double throw relay

#### (3) Power Supply

24U 24 VAC/DC

#### (4) Contact Action

DEN	Normally de-energized
ENE	Normally energized
LA	Latching output

#### (5) Setpoint

ADJ	Adjustable setpoint



