21 / 136 Series - Flash Transfer Relay DPDT, 30 Amp



Insulation resistance

The 21 and 136 series flash transfer relays have a proven industry record of reliability. Their rugged design has allowed the products to be plugged in and left, for years of service. Recent changes in lighting techniques from incandescent to LED have prompted us to respond with a redesigned relay better suited for the low currents of LED lighting, but equally usable with tungsten lamps.

10,000 Mohms min @ 500VDC 10,000 Mohms min @ 500VDC

GENERAL SPECIFICATIONS (@ 25° C)

Contacts:	21 Series	136 Series
Contact Configuration	DPDT	DPDT
Contact Material	Silver Alloy	Silver Alloy
Contact Rating		
120 / 240VAC Resistive	30 Amp	30 Amp
28VDC Resistive	30 Amp	20 Amp
Motor 120VAC 1 Phase	1Hp	1/4Hp
Motor 240VAC 3 Phase	2Hp	-
120VAC Tungsten	20 Amp	20 Amp
Contact Resistance, Initial	100 milliohms max @ 6VDC	100 milliohms max @ 6VDC

Coil:		
Coils Available	AC and DC	AC and DC
Nominal Coil Power	2.4VA	6VA
Input Voltage Tolerance - AC	70% to 110% of nominal	85% to 110% of nominal
Input Voltage Tolerance - DC	70% to 110% of nominal	75% to 110% of nominal
Drop-out voltge	10% of nominal	10% of nominal
Duty	Continuous	Continuous
•		
Timing:		
Operate Time (max)	20 mS	20 mS
Release Time (max)	20 mS	20 mS
,		
Dielectric Strength:		
Across Open Contacts	500Vrms	500Vrms
Between mutally insulated point	1500Vrms	1500Vrms

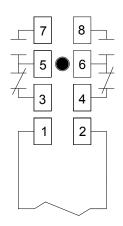
		_
Temperature:		
Operating	-34 to 74°C (-30 to 165°F)	-34 to 74°C (-30 to 165°F)
Storage	-40 to 105°C (-40 to 221°F)	-40 to 105°C (-40 to 221°F)
Life Expectancy:		
Electrical (full load)	200,000	100,000
Mechanical (no load)	5,000,000	5,000,000
Miscellaneous:		
Mounting Position	Any	Any
Enclosure	Clear Polycarbonate	Clear Polycarbonate
Weight	7.2oz (205 grams)	8.1oz (230 grams)



The 21 series coil is rectified which provides chatter free operation in brownout conditions down to 85VAC and will not overheat up to 130VAC. Rectified coils also provide less power consumption and less heating.

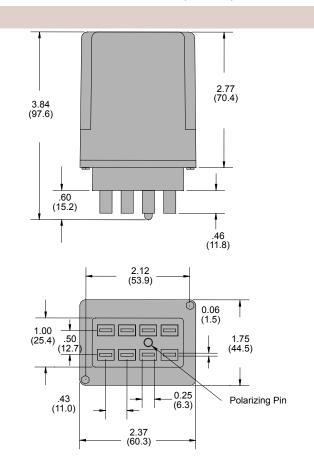
Special Purpose Relays

Wire Diagram

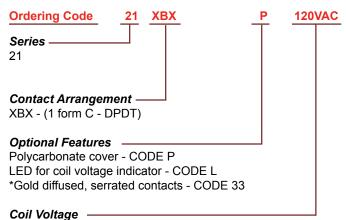


Outline Dimensions

Dimensions Shown in inches & (millimeters)



Newly Available



AC: 120, 240 (Add VAC) DC: 12, 24 (Add VDC)

Coil voltages and frequencies must be specified

Legacy Part Number Chart

Part numbers	Voltage
21ACPX-2	120VAC
21ACPX-8	240VAC
136-62T3A1	120VAC

^{*}Ideal for LED lamp applications